

TRIM AND MOUDLINGS

LITTLE DETAILS MAKE A BIG IMPACT.

Want to set your property apart from others in your neighborhood? It starts with the smallest details. TopShield Trim and Mouldings add a touch of class to your home's exterior and help it stand out. They are made of high-cell density PVC, so they last for years and require virtually no maintenance. They're available in a range of styles to complement any home and design preference, and are priced affordably, so they fit any budget. Get your home noticed in a big way with TopSheild Trim and Mouldings.






TRIM


EASY TO WORK WITH AND SO MUCH MORE.

TopShield Trim offers all the advantages of premium PVC performance — without the premium price. Available in smooth matte and rich woodgrain finishes, TopShield Trim products are made from high-density PVC that will not absorb moisture. They're guaranteed not to swell, rot, split, cup, craze, or delaminate even under the harshest weather conditions.

FEATURES:

- » Easy to work with
- » Lightweight, high-cell density PVC
- » Highest quality sealed edges
- » Won't absorb moisture
- Can be cut, drilled, routed, mitred, nailed or glued just like wood — no special tools required
- » Can be heat formed
- » Suitable for ground masonry contact applications
- » Never needs to be painted unless desired
- » Matching mouldings profiles
- » Matching Cortex[®] plug fastening system available
- » Peel away film for added protection
- » Made in America
- » Express Limited Warranty





TRIM PRODUCTS & DIMENSIONS

PVC TRIM									
	3"	4"	5"	б"	8"	10"	12"	14"	16"
⁵ / ₈ " X		٠		٠	٠	•	٠	٠	•
1" x	٠	٠	٠	٠	٠	٠	٠		٠
⁵ / ₄ " x		•	٠	٠	٠	٠	٠		٠

CORNER BOARDS

Outside Corner Board

Outside Corner Board w/ Flex Nail Fin – Profile Extruded

Outside Corner Board w/ Routed J

Outside Corner Board w/ Nail Fin and J – Profile Extruded

SPECIALTY TRIM

⁵/₄" Trim w/ Routed J

 $\frac{5}{4}$ " Trim w/ Nail Fin and J – Profile Extruded

BEADED

Bead Board 1/2" x 6" x 18' Fully sealed through profile extrusion

Beaded Sheets 1/2" x 4' x 8' Edge & Center Bead Square Edge

SHEETS			
	8'	10'	18'
³ / ₈ " x 4'	٠	٠	٠
¹ / ₂ " x 4'	٠	٠	
⁵ / ₈ " x 4'	٠	٠	•
³ / ₄ " x 4'	٠	٠	•
1" x 4'	٠	•	



6"

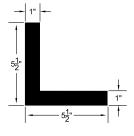
4"

.

Outside Corner ⁵/₄" x 4" or 6"

Available in:

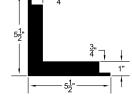
- 51⁄2" x 51⁄2"
- 31/2" x 31/2"



Outside Corner w/ Routed J $\frac{5}{4}$ x 4" or 6" Available in:

• 51/2" x 51/2"

• 31/2" x 31/2"



Trim w/ Routed J ⁵/₄" x 4" or 6"

Available in: • 5¹/₂" x 4³/₄"

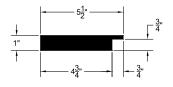
• 31/2" x 23/4"

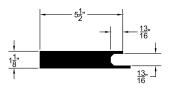


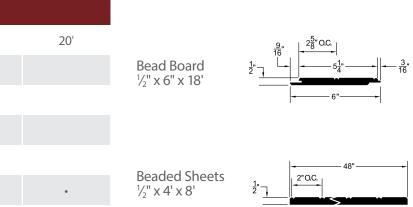
Available in:

• 5½"

• 3½"









MOULDINGS

THE PERFECT COMPLEMENT TO EVERY HOME.

TopShield Mouldings are made with the same high-cell density PVC as our TopShield Trim and are available with a wide variety of lengths and widths in more than 30 profiles. They have the same durable, low-maintenance features as Wolf Trim — and the same money-saving value, too.

FEATURES:

- » Easy to work with
- » Lightweight, high-cell density PVC
- » Profile extruded for a clean finish
- » Won't absorb moisture
- Can be cut, drilled, routed, mitred, nailed or glued just like wood — no special tools required
- » Can be heat formed
- » Suitable for ground masonry contact applications
- » Never needs to be painted unless desired
- » Matching Cortex[®] plug fastening system available
- » Made in America
- » 25-Year Limited Warranty








MOULDINGS DIMENSIONS

	Profile	Dimension		
А	Bed Mould	1-3/4" x 9/16"		
В	Crown	2-3/4" x 9/16"		
С	Crown	3-5/8" x 9/16"		
D	Crown	4-5/8" x 11/16"		
Е	Crown	5-1/4" x 11/16"		
F	Crown Moulding	7-1/2" x 1-1/16"		
G	Rams Crown	1-13/32" x 2-1/16"		
Н	Rake Moulding	2" x 1-1/16"		
I	Imperial Rake Moulding	2-3/4" x 1-3/8"		
J	Shingle	1-5/8" x 11/16"		
К	Pediment	2-7/8" x 2"		
L	Adams Casing	3-1/2" x 1-1/16"		
Μ	Base Cap	1-1/8" x 11/16"		
Ν	Band Moulding	1-3/4" x 5/8"		
0	Colonial Base	9/16" x 3-1/4"		
Ρ	Lattice	1/4" x 1-1/8"		
Q	Lattice	1/4" x 1-1/2"		
R	Historic Sill	1-3/4" x 2-1/32"		
S	Large Sill Nose	2" x 2"		

	Profile	Dimension
Т	Sill Nose w/ Groove	2-1/16" x 1-1/4"
U	Sub Sill Nose	1-3/8" x 1-1/2"
V	Replacement Sill	5-5/32" x 1-1/4"
W	Scotia	3/4" x 3/4"
Х	Quarter Round	3/4" x 3/4"
Y	Square	1-1/2" x 1-1/2"
Z	Back Band	1-3/16" x 1-11/32"
AA	Drip Cap	1-5/8" x 11/16"
BB	Water Table	2" x 2-3/4"
CC	Brick Mould	2" x 1-1/4"
DD	Garage Door Thermo Stop	1-15/16" x 3/8"
EE	Brick Mould w/ Fin	2" x 1-1/4"
FF	Brick Mould w/ J and Nail Fin	2" x 1-1/4"
GG	5/4" x 4" Casing w/ J and Nail Fin	3-1/2" x 1-1/8"
HH	5/4" x 6" Casing w/ J and Nail Fin	5-1/2" x 1-1/8"
П	Outside Corner w/ Flex Nail Fin	5-1/2" x 5-1/2"
]]	Outside Corner	1-1/2" x 1-1/2"
KK	Outside Corner w/ J and Nail Fin	5-1/2" x 5-1/2"

MOULDINGS PROFILES



©2024 SRS Distribution • 7440 State Hwy 121 • McKinney, TX 75070 • 855.569.1550 • TopShieldProducts.com